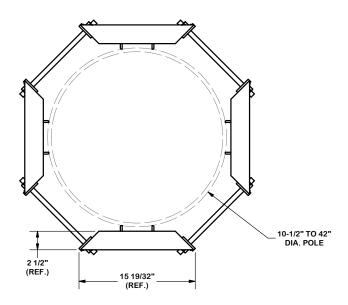
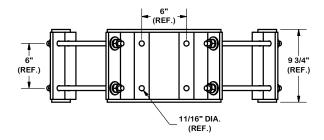
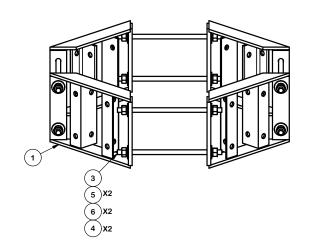
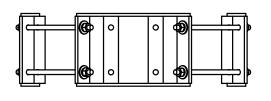
NOTE: FOR POLE SIZES 6-3/8" TO 10-1/2" DIAMETER ORDER SEPARATELY PART # "QP-6"





	PARTS LIST					
ITEM	QTY	PART NO.	PART DESCRIPTION	LENGTH	UNIT WT.	NET WT.
1	4	X-UGLM4	MINI QUAD MOUNT WELDMENT		19.33	77.32
2	8	G58R-30	5/8" x 30" THREADED ROD (HDG.)		2.61	20.91
3	8	G58R-14	5/8" x 14" THREADED ROD (HDG.)		1.22	9.76
4	16	G58FW	5/8" HDG USS FLATWASHER	1/8 in	0.07	1.13
5	16	G58LW	5/8" HDG LOCKWASHER		0.03	0.42
6	16	G58NUT	5/8" HDG HEAVY 2H HEX NUT		0.13	2.08
					TOTAL WT. #	110.48





TOLERANCE NOTES
TOLERANCES ON DIMENSIONS, UNLESS OTHERWISE NOTED ARE: SAWED, SHEARED AND GAS CUT EDGES $(\pm 0.030'')$ DRILLED AND GAS CUT HOLES $(\pm 0.030'')$ - NO CONING OF HOLES LASER CUT EDGES AND HOLES $(\pm 0.010'')$ - NO CONING OF HOLES BENDS ARE $\pm 1/2$ DEGREE ALL OTHER MACHINING $(\pm 0.030'')$ ALL OTHER ASSEMBLY $(\pm 0.060'')$

PROPRIETARY NOTE:	
THE DATA AND TECHNIQUES CONTAINED IN THIS	DRAWING ARE PROPRIETARY INFORMATION OF VALMONT
INDUSTRIES AND CONSIDERED A TRADE SECRET.	ANY USE OR DISCLOSURE WITHOUT THE CONSENT OF
VALMONT INDUSTRIES IS STRICTLY PROHIBITED.	

DESCRIPTION		
	MINI QUAD	
	RING MOUNT	
	ASSEMBLY	



Engineering
Support Team:
1-888-753-7446
Salem, OR
Dallas, TX

CPD NO.		٥.	DRAWN BY	ENG. APPROVAL PART NO.		_	
			CEK 5/10/2017		UGLM4	-  o ₃	
	CLASS	SUB	DRAWING USAGE	CHECKED BY	DWG. NO.	ᅟᅟᅟᇚ	
	81	01	CUSTOMER	BMC 6/12/2017	UGLM4	1	